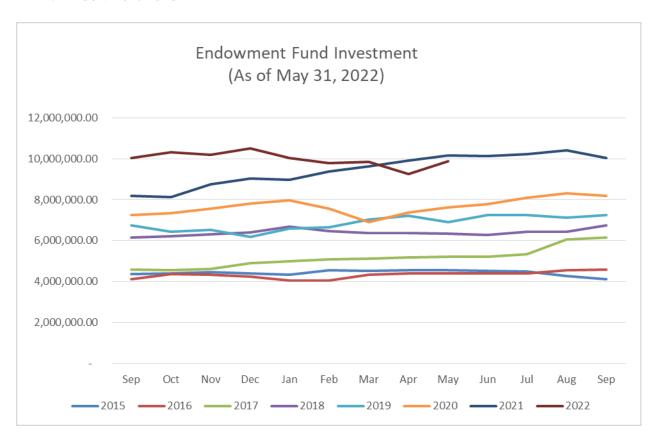
Report to Finance and Audit Committee:

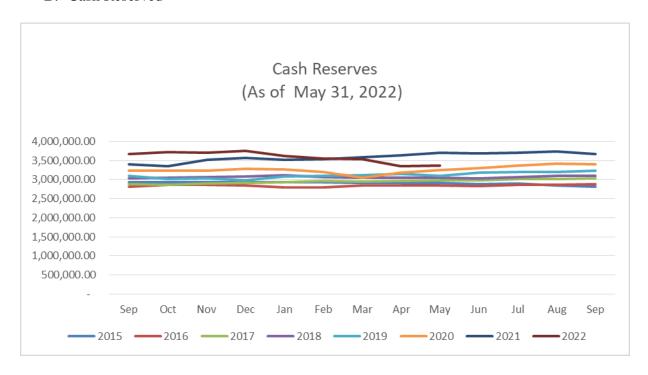
A. Endowment Fund



The endowment fund decreased by \$131K or 1% due to and unrealized market loss of \$641K and additional investment of \$510K as of May 31, 2022.

Balance:	Growth:	Addtl. Investment	
Sep. 30, 2016 - \$4.576M	FY2016 - \$453K	-	
Sep. 30, 2017 - \$6.162M	FY2017 - \$1.586M	\$925K	
Sep. 30, 2018 - \$6.761M	FY2018 - \$600K	\$350K	
Sep. 30, 2019- \$7.256M	FY2019 - \$495K	\$350K	
Sep. 30, 2020- \$8.186M	FY2020 - \$930K	\$310K	
Sep. 30, 2021- \$10.020M	FY2021- \$1.834M	\$300K	
May 31, 2022- \$ 9.889M	FY2022 – (\$641K)	\$510K	

B. Cash Reserved



The cash reserved fund decreased by \$303K or 8% due to unrealized market loss as of May 31, 2022.

Balance:

Sep. 30, 2016 - \$2.875M

Sep. 30, 2017 - \$3.038M

Sep. 30, 2018- \$3.062M

Sep. 30, 2019- \$3.235M

Sep. 30, 2020- \$3.396M

Sep. 30, 2021- \$3.672M

May 31, 2022- \$3.369M

Gain

FY2016 - \$63K

FY2017 - \$163K

FY2018 - \$62K

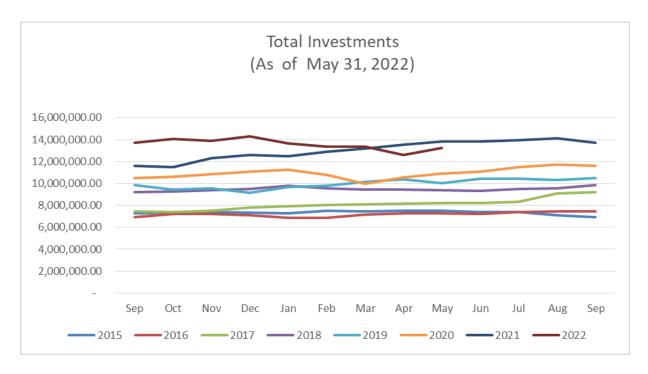
FY2019- \$135K

FY2020- \$161K

FY2021- \$276K

FY2022 - (\$303K)

C. Total Investment



The total investment decreased by \$434K or 3% due to unrealized market loss of \$934K and additional investment of \$510K as of May 31, 2022.

Balance:

Sep. 30, 2016 - \$7.451M

Sep. 30, 2017 – \$9.200M

Sep. 30, 2018 - \$9.861M

Sep. 30, 2019 - \$10.491M

Sep. 30, 2020- \$11.582M

Sep. 30, 2021- \$13.692M

May 31, 2022 - \$13.258M

Growth:

FY2016 - \$516K

FY2017 - \$1.749M

FY2018 - \$661K

FY2019 - \$630K

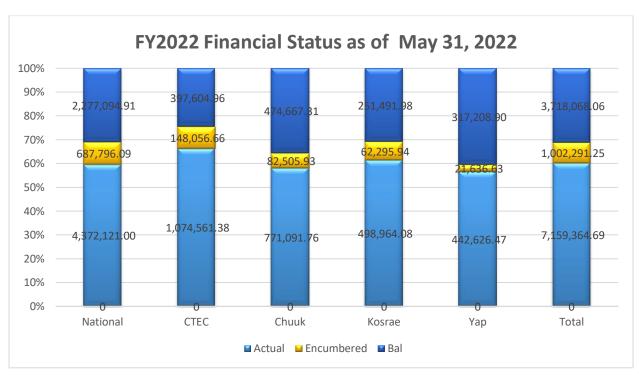
FY2020- \$1.091M

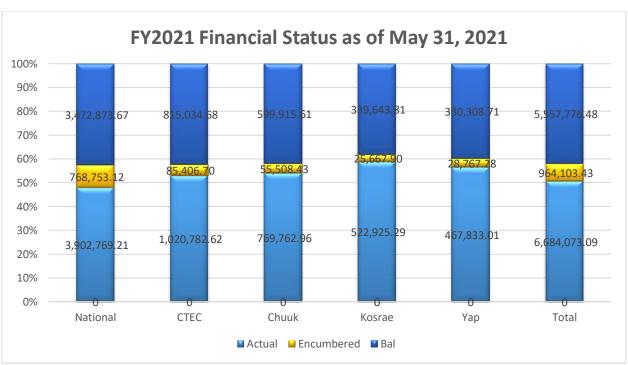
FY2021- \$2.110M

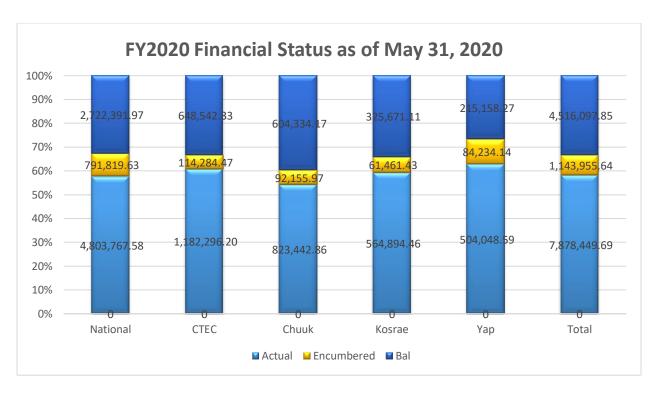
FY2022 - (\$944K)

Additional Investment - \$510K (\$500K from FSM Govt. and \$10K from various donors)

D. Budget Balance







Summary as of May 31, 2022						
FY	Budget	Actual	Encumbered	Total Expenditures	Balance	Balance
2022	11,879,724.00	7,159,364.69	1,002,291.25	8,161,655.94	3,718,068.06	31%
2021	13,205,953.00	6,684,073.09	964,103.43	7,648,176.52	5,557,776.48	42%
2020	13,538,503.18	7,878,449.69	1,143,955.64	9,022,405.33	4,516,097.85	33%

E. US DOE Covid-19 Funds

Summary	of US DOE Covi	d Funds as of May 31	, 2022						
Date			Allocated		Total Expenses		Fund Balance		
		GAN	Student	Institution	AAANAPISI	Student	Institution	Institution	AAANAPISI
5-May-20	Student	P425E203828	1,820,157.00			1,820,157.00		-	-
19-May-20	Institution	P425F202642		1,820,156.00		-	1,820,156.00	-	-
9/22/2020	AAANAPISI	P425L200665			14,438.00	-	-	-	14,438.00
17-Jan-21	Student	P425E203828 - 20A	1,820,157.00			1,820,157.00	-	-	-
17-Jan-21	Institution	P425F202642 - 20A		4,929,406.00		-	4,555,303.02	374,102.98	-
4-Mar-21	AAANAPISI	P425L200665 - 20A			23,823.00	-	-	-	23,823.00
5/13/2021	Student	P425E203828 - 20B	5,889,053.00			5,889,053.00	-	-	-
5/18/2021	Institution	P425F202642 - 20B		5,889,052.00		-	-	5,889,052.00	-
3-Aug-21	AAANAPISI	P425L200665 - 20B			5,634,970.00	-	-	-	5,634,970.00
Total USDO	E funds		9,529,367.00	12,638,614.00	5,673,231.00	9,529,367.00	6,375,459.02	6,263,154.98	5,673,231.00

F. Cash in Bank Balance as of May 31, 2022

 $\begin{array}{cccc} Bank \ of \ Guam \ - & \$1.254M \\ Bank \ of \ FSM \ - & \underline{3.142M} \\ Total & \underline{\$4.396M} \end{array}$

- G. FY2021 Audit on-going
- H. BOR Funding
- $I. \quad https://store.comfsm.edu.fm/$